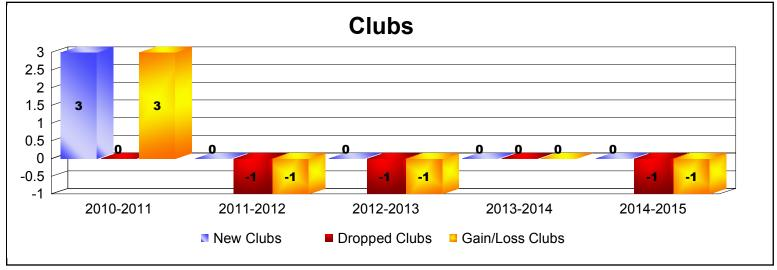
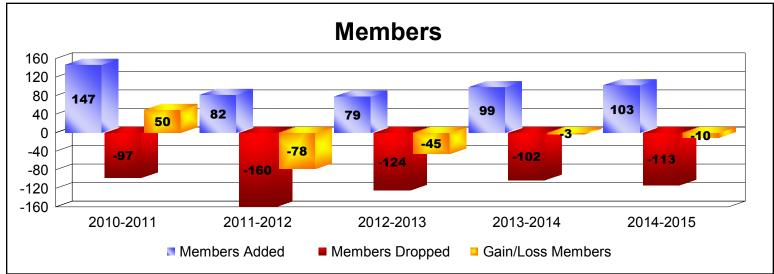
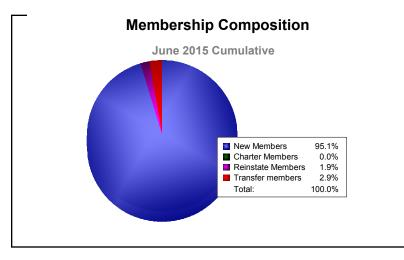
District 6 C

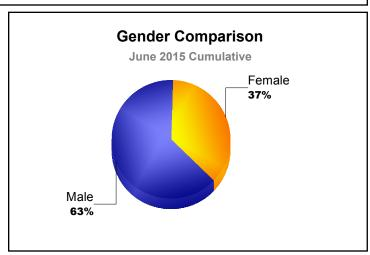
As of June 2015 Cumulative

Year	New Clubs	Dropped Clubs	Gain/ Loss Clubs	New Members	Charter Members	Reinstate Members	Transfer Members	Total Member Added	Total Members Dropped	Gain/ Loss Members
2010-2011	3	0	3	53	79	12	3	147	-97	50
2011-2012	0	-1	-1	69	4	4	5	82	-160	-78
2012-2013	0	-1	-1	69	2	1	7	79	-124	-45
2013-2014	0	0	0	93	0	2	4	99	-102	-3
2014-2015	0	-1	-1	98	0	2	3	103	-113	-10
Average	1	-1	0	76	17	4	4	102	-119	-17









MBR0065 Page 1 of 1 7/23/2015 9:11:47AM